

Description

The AEAS-71AC-xxxxB absolute encoder is a feedback device that has the capability to generate a unique binary 'word' for each encoder shaft position. The AEAS-71AC-xxxxB also has the unique feature of being able to provide positional information upon power up without the need for codewheel movement, unlike incremental encoders, which need codewheel movement to provide positional information.

Each absolute encoder from the AEAS-71AC-xxxxB consists of a lensed LED (Light Emitting Diode) source, an integrated circuit with detectors and output circuitry, and

a special multi-track glass codewheel that rotates between the emitter and detector IC. These 3 main components are contained within a strong metal housing fitted with bearings to produce an IP rated encoder capable of working in very wet and dusty conditions. Models with IP65 ratings have sealed bearings.

Features

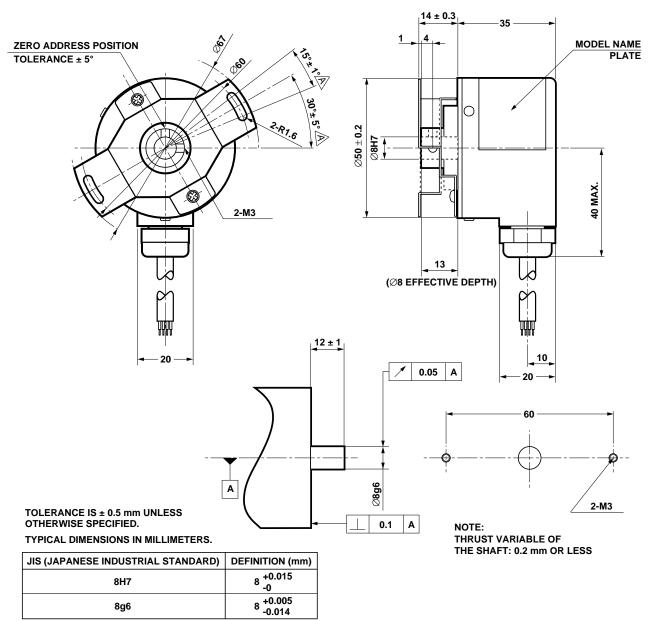
- Gray or binary code options
- High or low power source options
- IP 65 rating
- 50 mm package diameter
- 8 bits and 10 bits resolution
- Hollow shaft with 8 mm inside diameter
- The package comes with 2 m long cable

Applications

- Tool changers and axis control for machine tools
- Robotics
- Telescopes and antennas
- Rotary and X Y positioning tables
- Medical scanners



Package Dimensions



NOTE: INFORMATION FROM JIS B0401(1999)

ATTACHED DIMENSIONS OF SHAFT AND INTERNAL THREADS

| CONNECTIONS | | CONNECTIONS | | | | | |
|--------------------------|----------|----------------|------------|----------------------------------|--|--------|----------------------------------|
| Agilent Technologies | RED +*~* | - | BLU | 24 | RED +*~*V | | 2 ⁴ |
| ABSOLUTE ENCODER | BLK 0V.C | 20 20 | VLT GRA | 2 ⁵ 2 ⁶ | BLK 0V.CC | | 2 ⁵ 2 ⁶ |
| PART No: AEAS-71AC-XXXAB | | 21 | WHT | 27 | ORN 21 | | 27 |
| SERIAL No: XX-XXX CE | | - | SHIELD | FG | YEL 2 ² GRN 2 ³ | | 2 ⁸ 2 ⁹ |
| | GRN | 2 ³ | | | 5KN 24 | SHIELI | _ |

8 BIT SPEC

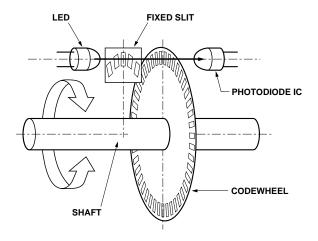
10 BIT SPEC

Theory of Operation

The AEAS-71AC-xxxxB is a singleturn, low-cost, and compact absolute encoder which uses optical technology to provide absolute positioning information.

The AEAS-71AC-xxxB consists of a LED, Fixed Slit, Codewheel (Rotating Disc) and Photodiode IC. By using these four main components, the AEAS-71AC-xxxB is able to produce signals in either binary or gray output form. These signals provide to the designer a unique code for each position that the codewheel is in.

As seen in the diagram, the encoder contains a single Light Emitting Diode (LED) as its light source. The light is collimated into a parallel beam by means of a lens which is built into the LED housing. This parallel beam goes through the Fixed Slit that creates a certain light pattern, due to its pattern of slots, which will fall onto the code-wheel. The movement of the code-wheel between LED and Photo detector, causes the light pattern (from the Fixed Slit) to be further interrupted by the pattern of spaces and bars on the codewheel. This final light pattern from the codewheel is then detected by the Photodiode IC where its signals are fed through signal processing circuitry to produce 8 or 10 parallel signals in binary or gray output form.



Absolute Maximum Ratings

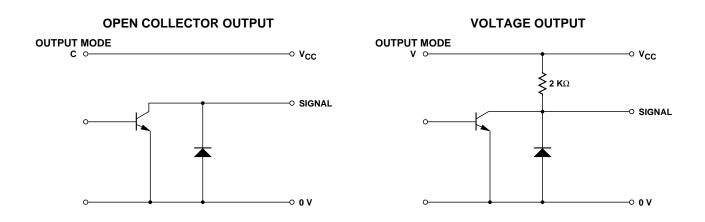
| Storage Temperature | –30°C to 85°C | |
|-----------------------|--|--|
| Operating Temperature | –10°C to 60°C | |
| Supply Voltage | DC4.5 V to 13.2 V (for output mode = V) DC4.5 V to 13.2 V; DC10.8 V to 26.4 V (for output mode = C) DC10.8 V to 26.4 V (for output mode=P) (notes: V _{CC} ripple at 3% p-p max.) | |
| Humidity | RH85% | |
| Degree of Protection | (IP65): Totally protected against dust and protected against low-pressure jets of water from all directions; limited ingress permitted. | |
| Shock | 980 m/s ² with 11ms at X, Y, Z directions | |

Electrical Characteristics (over recommended operating conditions. Typically at 25°C)

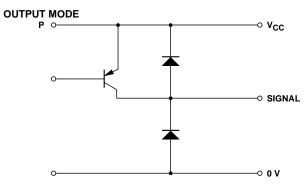
| Parameter | Symbol | Maximum | Units |
|------------------------------------|-----------------|--|-------|
| Current Consumption (without load) | I _{CC} | 100m (max.) | А |
| High Level Output Voltage | V _{OH} | $V_{CC} - 1 V$ (for output mode = V) | V |
| Low Level Output Voltage | V _{OL} | 0.5 or less | V |
| Rise Time | t _r | 2 | μs |
| Fall Time | t _f | 2 | μs |
| Response Frequency | f | 10K (for 8 bit resolution) 20K (for 10 bit resolution) | Hz |
| Angular Accuracy | | \pm 0.700° (max. for 8 bit resolution) \pm 0.175° (max. for 10 bit resolution) | deg |

Mechanical Ratings

| Parameter | | Maximum | Units |
|----------------------------|---------------------|---------------------------------------|--------------------|
| Starting Torque | | 9.8 x 10 ⁻³ (max. at 25°C) | Nm |
| Angular Acceleration | | 1 x 10 ⁵ | rad/s ² |
| Shaft Loading | Axial Thrust | 49 | Ν |
| | Radial | 78.4 | Ν |
| Moment of Inertia | | 30 | g.cm ² |
| Speed | | 5000 | RPM |
| Net-Weight (without ca | able) | 250 | g |
| Vibration (in X, Y, Z dire | ections for 2 hrs.) | 10 to 55 | Hz/1.5 mm (p-p) |



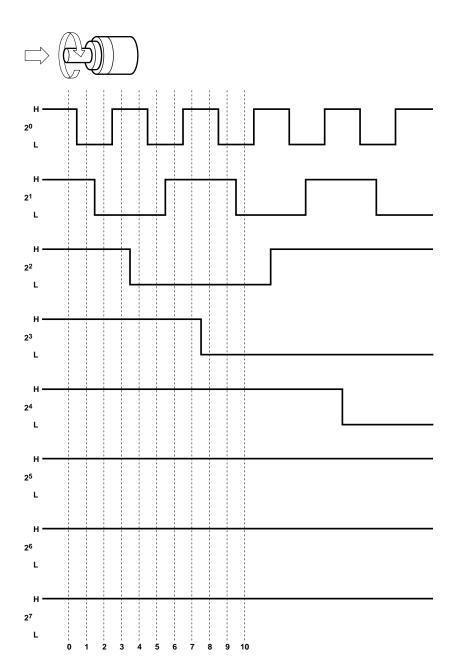
PNP OPEN COLLECTOR OUTPUT



Output Waveforms Definition

Signals are extracted by rotating the shaft in clockwise direction as viewed from Arrow angle.

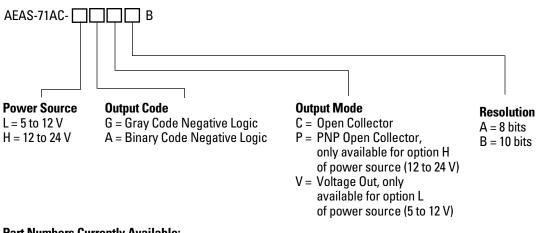
The example signals shown are gray code output.



Electrical Connections

| Color of Lead Wire | Description | |
|--------------------|--|--|
| Red | Power Source | |
| Black | 0 V Common | |
| Brown | Signal 2 ⁰ | |
| Orange | Signal 2 ¹ | |
| Yellow | Signal 2 ² | |
| Green | Signal 2 ³ | |
| Blue | Signal 2 ⁴ | |
| Purple | Signal 2 ⁵ | |
| Gray | Signal 2 ⁶ | |
| White | Signal 2 ⁷ | |
| Pink | Signal 2 ⁸ Only available for 1024 split type | |
| Sky Blue | Signal 2 ⁹ Only available for 1024 split type | |
| Shielding Braid | FG | |

Ordering Information



Part Numbers Currently Available:

AEAS-71AC-HACAB AEAS-71AC-HACBB AEAS-71AC-HGCAB AEAS-71AC-HGCBB **AEAS-71AC-HGPAB** AEAS-71AC-HGPBB AEAS-71AC-LACAB AEAS-71AC-LACBB AEAS-71AC-LAVAB AEAS-71AC-LAVBB AEAS-71AC-LGCAB AEAS-71AC-LGCBB AEAS-71AC-LGVAB AEAS-71AC-LGVBB

Note: Please contact your local Agilent sales representative for other options.

www.agilent.com/semiconductors

For product information and a complete list of distributors, please go to our web site.

For technical assistance call:

Americas/Canada: +1 (800) 235-0312 or (408) 654-8675

Europe: +49 (0) 6441 92460 China: 10800 650 0017

Hong Kong: (+65) 6271 2451

India, Australia, New Zealand: (+65) 6271 2394

Japan: (+81 3) 3335-8152(Domestic/International), or 0120-61-1280(Domestic Only)

Korea: (+65) 6271 2194

Malaysia, Singapore: (+65) 6271 2054 Taiwan: (+65) 6271 2654

Data subject to change. Copyright © 2003 Agilent Technologies, Inc. Obsoletes 5988-8179EN February 10, 2003 5988-8668EN



🔅 Agilent Technologies